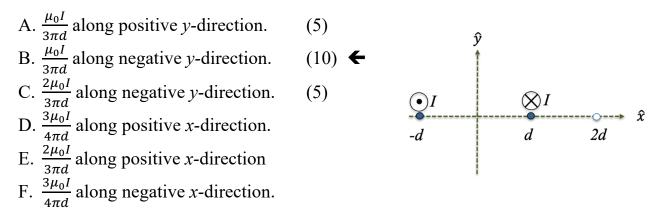
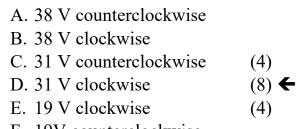
Physics 207 – Exam 3 Sections (207-212, 543-583) – November 11th, 2021

Right answer indicated by ←. Number of points indicated in parenthesis, zero otherwise

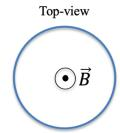
[10pts] Two long, straight wires are oriented perpendicular to the xy-plane. They carry currents of equal magnitude I in opposite directions as shown. At point P with the coordinates (2d,0) the magnetic field due to these currents is equal to



2) [8pts] The magnetic field through a loop is orthogonal to the plane of the loop as shown in the figure below. The magnitude of the field changes with time according to the relation $B(t) = 6 t^2 T/s^2 + 7 t T/s + 5T$. The area of the loop is $1m^2$. As viewed from the top, the emf induced in the loop when t = 2s is



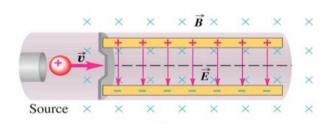
F. 19V counterclockwise



3) *[8pts]* A positively charged particle enters the region with crossed *E* and *B* as shown on the Figure. The speed of the particle is smaller than *E/B*. What are the directions of the magnetic force and the total force (magnetic and electric) acting on a particle?

(4)

- A. Up and down $(8) \leftarrow$
- B. Up and up
- C. Into the page and out of the page
- D. Out of the page and out of the page
- E. Down and up
- F. Down and Down (4)

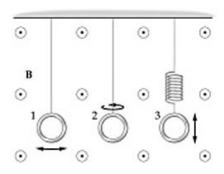


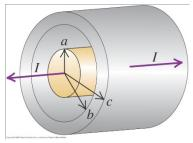
2

- 4) [8pts] The long straight wire in the figure carries a current I that is decreasing with time at a constant rate. The stationary circular loops A, B, and C all lie in a plane containing the wire. The induced emf in each of the loops A, B, and C is such that
 - A. no emf is induced in any of the loops.
 - B. a counterclockwise emf is induced in all the loops.
 - C. A has a clockwise emf, B has no induced emf, and C has a counterclockwise emf.
 - D. A has a counter-clockwise emf, B has no induced emf, and C has a clockwise emf.
 - E. A has a counter-clockwise emf, B and C have clockwise emfs.
 - F. A has a clockwise emf, B and C have a counter-clockwise emf. (4)
- 5) [8pts] A long solid cylindrical conductor with a radius *a* carries a current *I* as shown. It is surrounded by a concentric cylindrical shell with inner radius *b* and outer radius *c* carrying current *I* in the opposite direction. The magnetic field inside the shell (b < r < c) is given by

A. 0
B.
$$\frac{\mu_0 I}{2\pi r} \left(1 - \frac{r^2 - b^2}{(c^2 - b^2)} \right)$$
 and directed counter-clockwise (looking from left) (8)
C. $\frac{\mu_0 I}{2\pi r} \left(1 + \frac{r^2 - b^2}{(c^2 - b^2)} \right)$ and directed counter-clockwise (looking from left) (4)
D. $\frac{\mu_0 I}{2\pi r} \left(1 - \frac{r^2 - b^2}{(c^2 - b^2)} \right)$ and directed clockwise (looking from left) (4)
E. $\frac{\mu_0 I}{2\pi r} \left(1 + \frac{r^2 - b^2}{(c^2 - b^2)} \right)$ and directed clockwise (looking from left)
F. $\frac{\mu_0 I}{2\pi r} \left(1 + \frac{r^2 - b^2}{(c^2 - a^2)} \right)$ and directed clockwise (looking from left)

- 6) [8pts] The three loops of wire shown in the figure are all subject to the same uniform magnetic field **B** that is constant in time. Loop 1 swings back and forth as the bob in a pendulum, loop 2 rotates about a vertical axis, and loop 3 oscillates up and down at the end of a spring. Which loop, or loops, will have an induced circulating current in them?
 - A. loop 1 only
 B. loop 2 only
 C. loop 3 only
 D. loops 1 and 2
 E. loops 2 and 3
 F. loops 1 and 3





$$\xrightarrow{A} \xrightarrow{B} \xrightarrow{I} \xrightarrow{C} \xrightarrow{C}$$

(4)

(8) 🗲

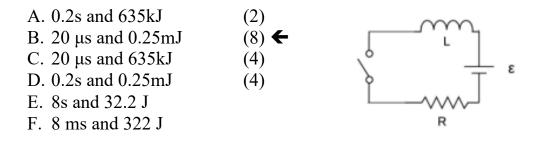
7) [8pts] A particle of charge q and mass m is moving with a velocity v along the x-axis in a magnetic field B which is along the z-axis. How much time will it take for the particle to return to its original location?

A.
$$t = \frac{2\pi qB}{m}$$

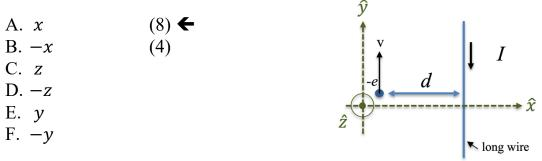
B. $t = \frac{m}{qB}$ (4)
C. $t = \frac{2\pi m}{qB}$ (8) \leftarrow
D. $t = \frac{qB}{m}$
E. $t = \frac{qB}{2\pi m}$
F. It will never return to its original location

- 8) [10pts] A loop of wire is being moved to the right at constant velocity v, so that r = vt. A constant current I flows in the long straight wire as shown. Find the magnitude and direction of the current induced in the loop with resistance R and sides a and b (see figure).
 - A. $\mu_0 Iab/[2\pi Rt(vt + a)]$ clockwise (10) B. $\mu_0 Iab/[2\pi Rt(vt + a)]$ counter clockwise (5) C. $\mu_0 Iab/[2\pi Rt(vt + b)]$ clockwise (5) D. no current is induced E. $\mu_0 Iab/[2\pi Rt(vt + b)]$ counter clockwise F. $\mu_0 I^2 ab/[2\pi Rt(vt + b)]$ counter clockwise
- 9) *[8pts]* The loop of wire in the previous figure is now stationary and a clockwise current I₁ flows in it. The total magnetic force produced by the long wire on the loop is:
 - A. $\mu_0 II_1 ab/[2\pi r(r+a)]$ to the left (8) B. $\mu_0 II_1 ab/[2\pi r(r+a)]$ to the right (4) C. $\mu_0 II_1 ab \ln(1+a/r)/2\pi$ up D. $\mu_0 II_1 ab \ln(1+a/r)/2\pi$ down E. $\mu_0 II_1 ab/[2\pi r(r+b)]$ to the left (4) F. $\mu_0 II_1 ab/[2\pi r(r+b)]$ to the right

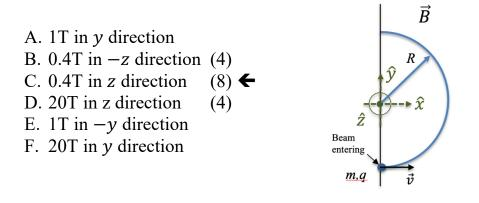
10) [8pts] An RL circuit is connected to a source of EMF through a switch (L = 2.0 mH, $R = 100 \Omega$, $\varepsilon = 50$ V). What are the characteristic time constant for this circuit and the energy stored in the inductor after the switch has been closed for a long time?



11) [8pts] An electron moves with velocity v in a direction opposite to the direction of the current in the neighboring long wire. What is the direction of the magnetic force acting on the electron?



12) [8pts] A horizontal beam of negatively charged particles with a charge $q = -10^{-9}$ C and mass $m = 2 \times 10^{-12}$ kg enters a region of a uniform magnetic field with a speed 200 m/s and is bent into a semicircle of radius 1 m. The magnitude and the direction of the magnetic field are:



Scratch Paper